



Chief Research Officer Congenital Hyperinsulinism International



HI Global Registry Quality of Life



- There are surveys in the HI Global Registry (HIGR) to collect information about quality of life (one for caregivers and one for the person living with HI)
- The surveys cover a range of topics such as health, social support, school/work, and medical care, mostly on a subjective scale
- Quality life is an incredibly important area of research that helps to ensure adequate care and support and to measure how HI is impacting a family over a lifetime
- Other surveys such as diet and feeding also provide a information about the burden of the disease
- QOL is very family dependent, which is why it is important that everyone participates, and every voice is heard!



higlobalregisty.org

higlobalregistry.org



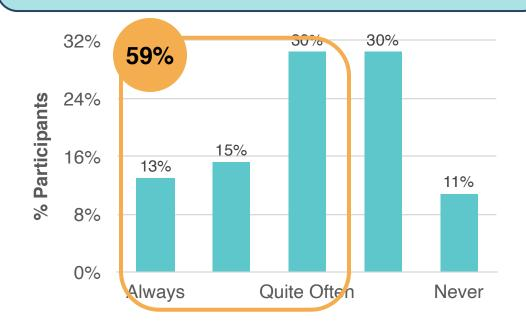


Participant Perspectives





Do you feel that your life is ruled by your HI? (n = 46)



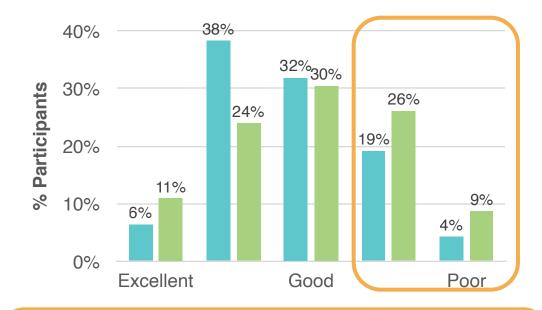


Over half (59%) of participants with HI feel that their life is ruled by their HI



How would you rate your:

- Physical health? (n = 47)
- Mental health? (n = 46)





- 1 in 4 participants rated their physical health as fair or poor
- 1 in 3 participants rated their mental health as fair or poor

"Participant" = person with HI

Participant QOL is assigned to all participants > 14 years old

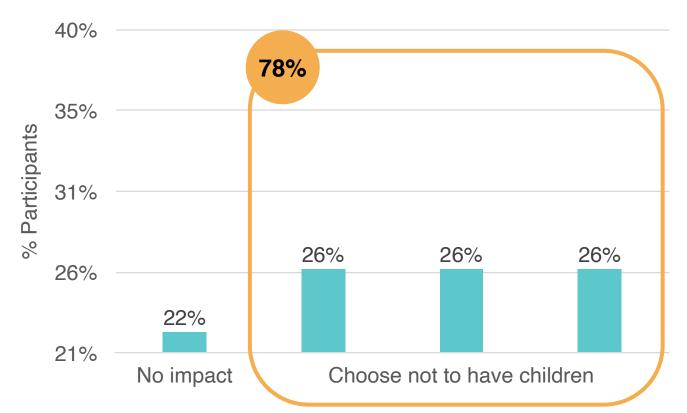
Participant Perspectives





How has having HI affected your decision to have children? $(n = 27^*)$

* Excludes n = 20 who responded "Not considered yet" or "Not applicable"



-<u>Ö</u>.-

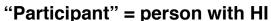
HI impacted family planning for **3 in 4*** participants with HI

* Includes those who selected "other" – complex question and defined response options didn't cover the nuances of their answer.



"I feel uncertain about whether or not to have a child. Due to potential changes with my blood sugar management and also not knowing if my child could be born with an illness".

- Person with HI, 34 years



Participant QOL is assigned to all participants > 14 years old

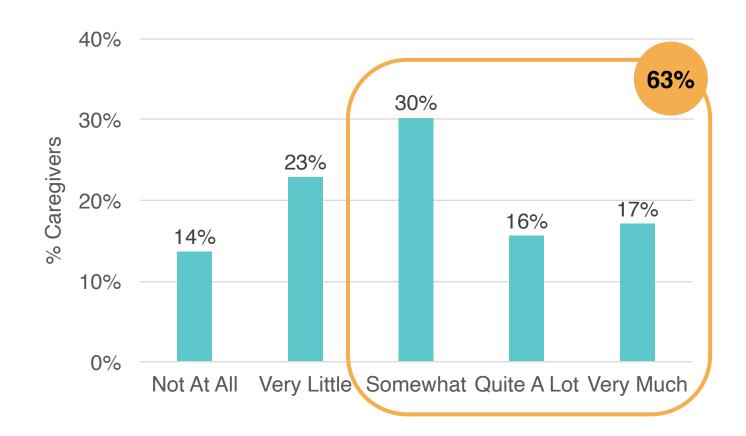


Household Financial Burden





Has your household income been negatively impacted due to the participant's HI? (n = 205)





Almost 2 in 3 caregivers reported HI has had a negative impact on family finances

Household Financial Burden

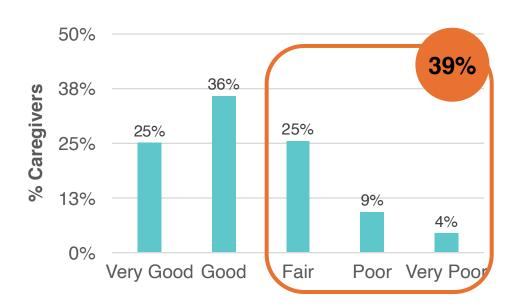


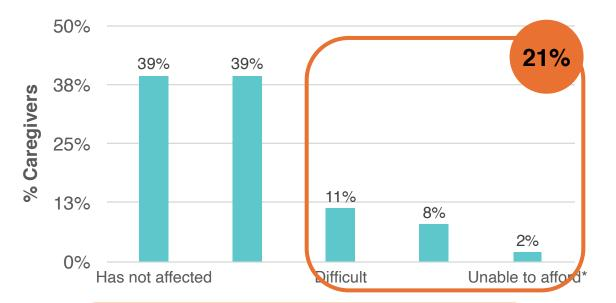


How would you rate your ability to pay for the costs associated with caring for the participant with HI? (n = 204)



How has caring for the participant with HI affected your ability to pay for household essential expenses? (n = 203)







2 in 5 caregivers reported some difficulty paying for HI-related costs



1 in 4 caregivers reported some difficulty paying for household expenses

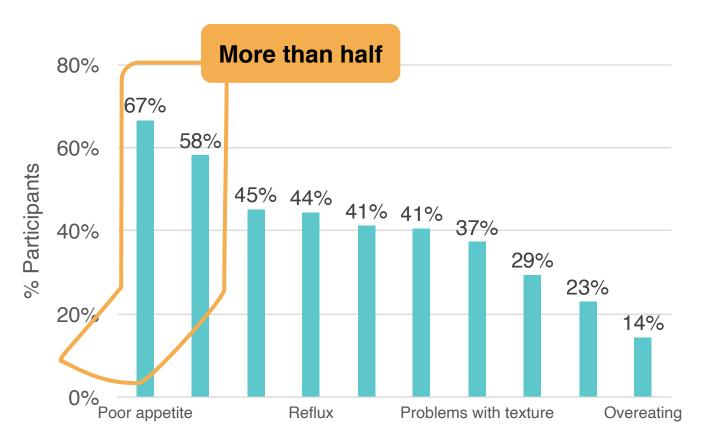
* Even with financial assistance

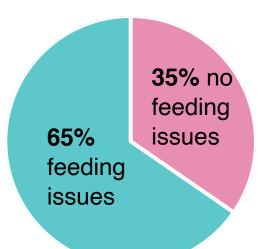
Feeding Issues





Has the participant experienced any feeding issues on a regular basis? (n = 237)





Most participants with HI have experienced feeding issues.



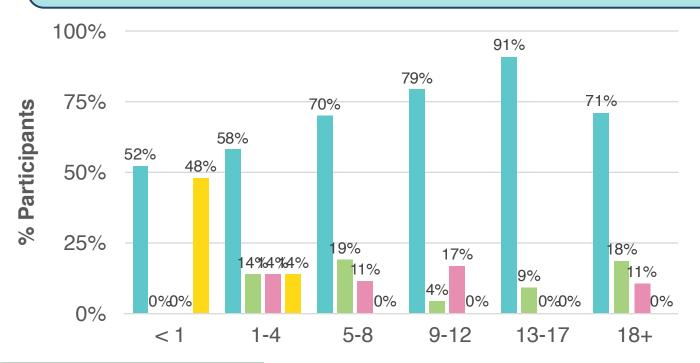
Most common issues include poor appetite and refusing to eat

Comparison to Peers





Is the participant capable of performing most **self-care/ hygiene behaviors** as peers of the same age? (n = 244)





Many younger children struggle to perform self-care/hygiene behaviors at peer level.

Most catch up as they get older, but 1 in 4 still have trouble by the teen and adult years.

At peer level or above

Variable

Below peer level

Unsure / Unknown

Participant Age (Years)

"Participant" = person with HI



Comparison to Peers





Is the participant capable of performing most **relationship behaviors** as peers of the same age? (n = 244)



Difficulties performing relationship behaviors are evident in about 30% of younger children and become more common in older children and teens (40%).

At peer level or above

Variable

Below peer level

Unsure / Unknown

"Participant" = person with HI

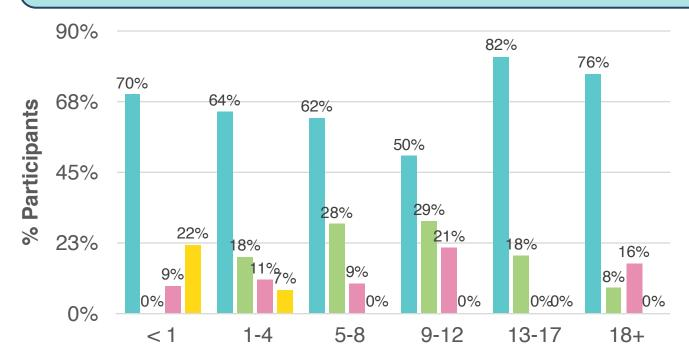


Comparison to Peers





Is the participant capable of performing most **cognitive tasks** as peers of the same age? (n = 244)





30-50% of children with HI have trouble performing cognitive tasks at peer level, and problems persist in adulthood for some individuals.

At peer level or above
Variable

Below peer level

Unsure / Unknown

Participant Age (Years)

"Participant" = person with HI

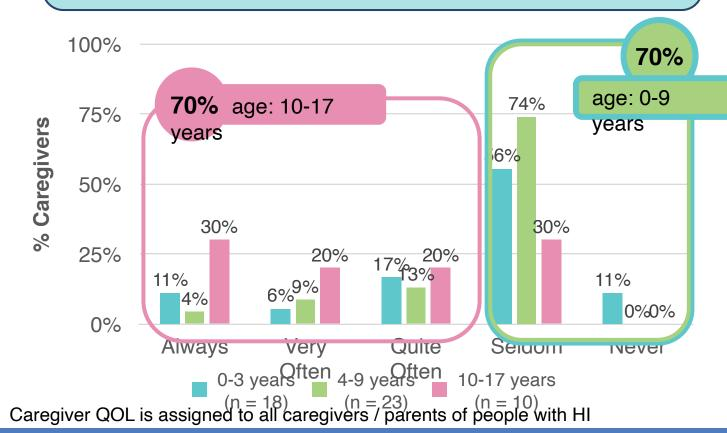


Ability to trust others with the responsibility of care





Do you feel comfortable allowing others to care for the participant without you being present (i.e. babysit)? (n = 53)





Most caregivers of young children do not feel comfortable leaving participant with others, but caregivers of older children are more comfortable with this

"I take him with me most places, some people are afraid to babysit him and would even say that they prefer to babysit my 2-year-old daughter rather than him".

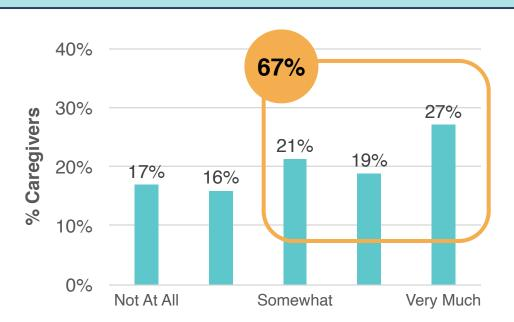
- Parent of a 4-year-old child with HI

Impacts on Caregiver Career





Have your work/career plans changed due to the participant's HI? (n = 207)

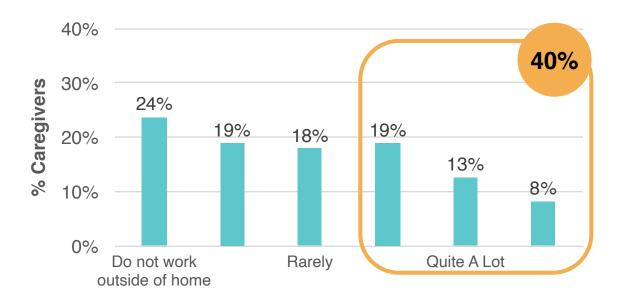




2 in 3 caregivers reported their career plans have changed (for better or worse)



In the last year, how often have you missed school/work due to the participant's HI? (n = 207)





2 in 5 caregivers reported they have missed some school or work due to participant's HI

Emotional Impact of HI





Do you worry because of your / the participant's

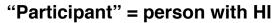
HI?

Caregiver: n = 208

Participant: n = 46

-<u>`Ö</u>.-

Caregivers report higher levels of worry than participants do



Participant QOL is assigned to all participants > 14 years old.

Caregiver QOL is assigned to all caregivers / parents of people with HI

